



Client Guide to our Managed Portfolio Service

# A safe pair of hands for your investment

Managing money is a time consuming process and many advisers now recommend their clients consider a discretionary manager to run some of their wealth – either in a bespoke discretionary management arrangement or via the use of a Managed Portfolio Service (MPS).

Your adviser will have carefully considered many options before making their recommendation to use an MPS. We understand that, while we may only be a part of your overall financial plan, true success will depend on the relationship between you, your adviser and us. Once you have appointed us to manage your money, we will be accountable for managing the portfolio and making investment decisions to match the agreed investment mandate. Your financial adviser remains a critical part of the service as they will be regularly reviewing our performance to make sure we remain the right solution for your needs.

All of our managed portfolios aim to create wealth by delivering consistent returns over the longerterm. We focus on delivering real returns and outperforming inflation, with portfolios that cover a range of performance targets depending on your appetite for risk.

Navigating through challenging markets to meet these targets requires expertise, experience and resources – a combination that we at City Asset Management ('CAM') have consistently delivered to investors for 35 years.

## Proud of our heritage

We are a privately owned firm, whose main shareholders are our working directors and staff. We are proud to be unencumbered by external shareholders and any potential conflicts of interest that might arise. Instead, we maintain our focus on clients and their longer-term needs, and are free to choose the right investments for your clients from the enormous range available.



"Our strength is our history and our people.

The continuity of staff, together with our openness and effective communication, are the key drivers to the successful relationships we build with advisers and clients."

NICK COGHILL, CHIEF EXECUTIVE

# Why use our Managed Portfolio Service?

Our Managed Portfolio Service has been specifically designed for advised clients for whom a bespoke discretionary service may not be suitable

Our service allows your adviser to delegate the day-to-day management of your portfolio on the agreed platform. Your adviser will remain responsible for assessing your needs and recommending a managed portfolio, along with monitoring its ongoing suitability and performance.

We will have no direct relationship with you as a client. Our job is to manage the portfolio on the platform to the agreed mandate.

## What can we offer you?

- ◆ A distinctive inflation-plus range of solutions
- ◆ Two equity-based mandates for higher risk appetites
- Sustainable solutions for clients who wish to make more impact with their investment choices
- ♦ A low, all-inclusive management fee of 0.25% p.a.
- A long-term track record of success (our first managed portfolios were launched in 2011)
- A close, long-standing relationship with trusted advisers
- Availability via an extensive range of tax wrappers, including ISAs, pensions and offshore bonds

Review and rebalancing of portfolios quarterly (or more frequently if needed). Independent risk ratings, ensuring consistency of risk management and assessment

### OUR MANAGED PORTFOLIO SERVICE IS AVAILABLE ON THESE PLATFORMS:



# Our 'inflation plus' benchmarks

Our 'real' services focus on delivering real returns (returns above inflation), while carefully managing risk and avoiding permanent loss of capital

Our core services are measured against a benchmark comprising of inflation (measured by the Consumer Price Index, or CPI) plus an annual return.

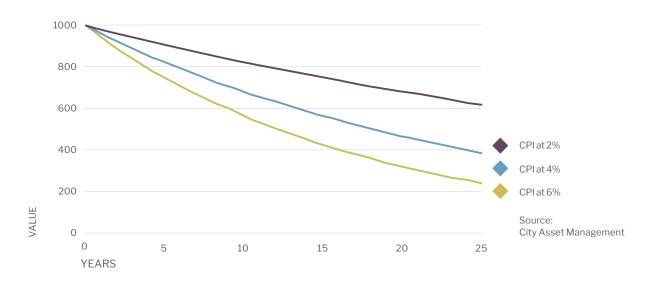
Our goal is to preserve and increase your wealth. There can be long periods of time when the stock market performs poorly, and many clients will need their portfolios to support their lifestyle. Which is why we think outperforming inflation is more important than outperforming the stock market. Beating a benchmark is a pointless achievement if you do not achieve your financial goals.

Our approach is more balanced than tracking market performance as it gives us more scope to avoid high-risk investments and to leave markets when they become irrational.

Instead, we believe our inflation plus benchmarks are more directly aligned with your expectations than just chasing the value of stock markets. We are very aware that our benchmarks have never fallen in value, meaning we make sure all of our skill and experience is put to use to outperform these very demanding measures of success.

#### **DECLINE IN PURCHASE POWER OVER TIME**

What will £1,000 be worth in the future? The UK Government tasks the Bank of England to keep inflation at 2% p.a., and this chart demonstrates how much £1,000 might be worth in the future for different inflation rates. For example, inflation of just 2% p.a. over 25 years will reduce the value of £1,000 to £622 in today's money.



# Our growth benchmarks

Our core investment services focus on delivering real returns (returns above inflation) over the investment cycle. However, we appreciate that some investors seek higher long term returns and are willing to take greater risk to achieve them. Therefore, we also offer selective investment mandates which seek to outperform industry benchmarks:

- ◆ CAM Growth aims to produce a return (net of portfolio costs) greater than the return of the MSCI PIMFA Investor Growth Index over a minimum 7-year term
- CAM Global Equity aims to produce a return (net of portfolio costs) greater than the return of the MSCI PIMFA Global Growth Index over a minimum 7-year term

These solutions might be more suited for investors who expect a continuation of the low-rate environment and who have a higher attitude to risk. They provide exposure to a portfolio of funds available on the relevant platform.

# Our Sustainable Portfolios

Our actions today shape the world of tomorrow. Whether it's working to prevent climate change or tackle social inequality, we all have a responsibility to drive positive change.

Our Sustainable portfolios are designed to meet the needs of those who wish to follow a sustainable investment mandate. However, our investment philosophy will not change. We remain 'real' investors, and our core portfolios look to grow meaningfully over time at a rate higher than inflation, to create wealth over the longer term. To differentiate these portfolios and invest more sustainably, we have made some additions to our investment process.

All our portfolios integrate environmental, social and governance ('ESG') factors, meaning we assign an ESG rating to each opportunity; the way the world is moving means that ESG factors are increasingly important contributors to market returns. But to differentiate your portfolio and invest more sustainably, we have made some additions to our investment process:

- We actively screen out funds or companies based on ESG criteria, which leads to certain sectors being materially excluded from investment
- A proportion of your client's portfolio will be allocated to funds that invest in companies that have a positive impact

Find out more about our sustainable service: www.city-asset.co.uk/sustainable-service-for-clients

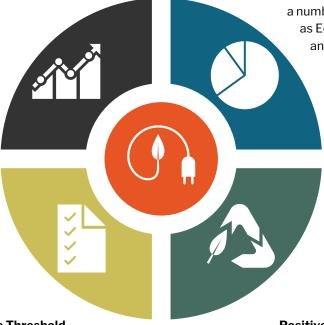


### **Real Return Investing**

Our investment approach is based on achieving real returns, and leverages our pedigree in investing to beat inflation.

### **Diversified Portfolio**

We seek to achieve our target returns with the minimum amount of risk, and all of our Sustainable portfolios are diversified across a number of asset classes such as Equities, Bonds, Property, and Alternatives.



#### **Minimum Sustainable Threshold**

Every investment fund in our Sustainable portfolios must meet our minimum thresholds for Environmental, Social and Governance (ESG) standards.

## **Positive Impact**

Our Sustainable portfolios aim to make investments that demonstrate specific positive impact for the environment or society. A target of at least 30% for our Managed Portfolio Service will be allocated to Positive Impact funds.\*

<sup>\*</sup> From time to time, as a result of potential asset allocation or market moves, the allocation may be below this target.

# Our multi-asset approach

The primary tool at our disposal when investing your money is diversification. Spreading your clients' money across different asset classes should reduce the portfolio's risk and help to achieve a steadier return.

#### **FIXED INCOME**

Companies and governments borrow money from investors in the form of issuing bonds. These bonds offer pre-defined income payments, and a fixed maturity date when capital is repaid. Typically, but not always, fixed income markets are less volatile than equity markets and offer good diversification benefits. The investment team seeks to find bond funds which can reduce portfolio risk but also offer a reasonable return. We do this by investing in traditional core corporate and government bonds but also specialist fixed income funds, such as high yield or asset backed bonds.

#### **GLOBAL EQUITIES**

Investing in shares of companies from across the globe can potentially produce high levels of investment growth but can also carry a greater level of risk. Unlike fixed income, returns are unknown, but given their potential investment growth, equities will form a core part of the portfolio to achieve our target returns. We aim to diversify equity exposure via different geographic regions, different investment styles and different equity themes.

#### **PROPERTY**

Investing in property funds is beneficial for several reasons. Income derived from tenants is relatively high compared to bonds and offers some protection against inflation as rental income typically increases over time. Funds which invest in attractive property sectors can also benefit from capital growth as they have desirable buildings in good locations. Traditionally, property funds invest in a range of shops, industrial units and offices. While these may have merits at different points in the investment cycle, our approach is to use specific strategies that are managed by specialists in their sector. Funds that invest in logistics assets is an example of this.

#### **ALTERNATIVE INCOME**

The range of available investments in this asset class has greatly expanded over the last decade. Historically there were a handful of infrastructure funds which invest in assets such as railway tracks, toll roads, schools, hospitals etc. They are typically developed by the private sector for use by the public sector and payments are reliant on availability for use.

There are now more opportunities for investors in areas such as social housing, digital infrastructure, music royalties, forestry and numerous options to invest in environmental infrastructure including wind and solar energy, as well as anaerobic digestion and energy efficiency.

The common feature across all these funds is that they buy tangible assets with long, sustainable income streams and inflation protection. As 'real return' investors, these characteristics are ideal for us.

#### **DEFINED RETURN**

Structured notes are issued by Investment Banks and offer investors a set (defined) return and capital protection. The return will vary depending on the issuing bank, the underlying market index and the risk the investor wants to take. At CAM we typically invest in products that have a defensive shape which allows us to make a defined return even when the underlying market is flat or falling. It is not generally possible for Managed Portfolios to hold Structured Notes directly so, while we do, sometimes, access this sector via specialised funds, use in MPS has been limited.

# City Asset Management – a real solution

Our award-winning proposition is built to deliver real returns over the investment cycle, helping your client achieve their financial goals

The below table shows the different managed portfolios we offer. We have expressed the risk within each portfolio as a percentage of owning a portfolio comprising solely of global equities. A maximum equity risk approach would be 100% (high risk), no equity risk would be 0% (low risk) and 50% sits in the middle of these two extremes.

Portfolio	Objective over the investment cycle*	Risk as a percent of global equities
Real2	To outperform CPI+2% p.a.	35% - 50%
Real3	To outperform CPI+3% p.a.	50% - 65%
Real4	To outperform CPI+4% p.a.	65% - 80%
Growth	To outperform the MSCI PIMFA Growth Index	80% - 90%
Global Equity	To outperform the MSCI PIMFA Global Growth Ind	ex <b>100</b> %

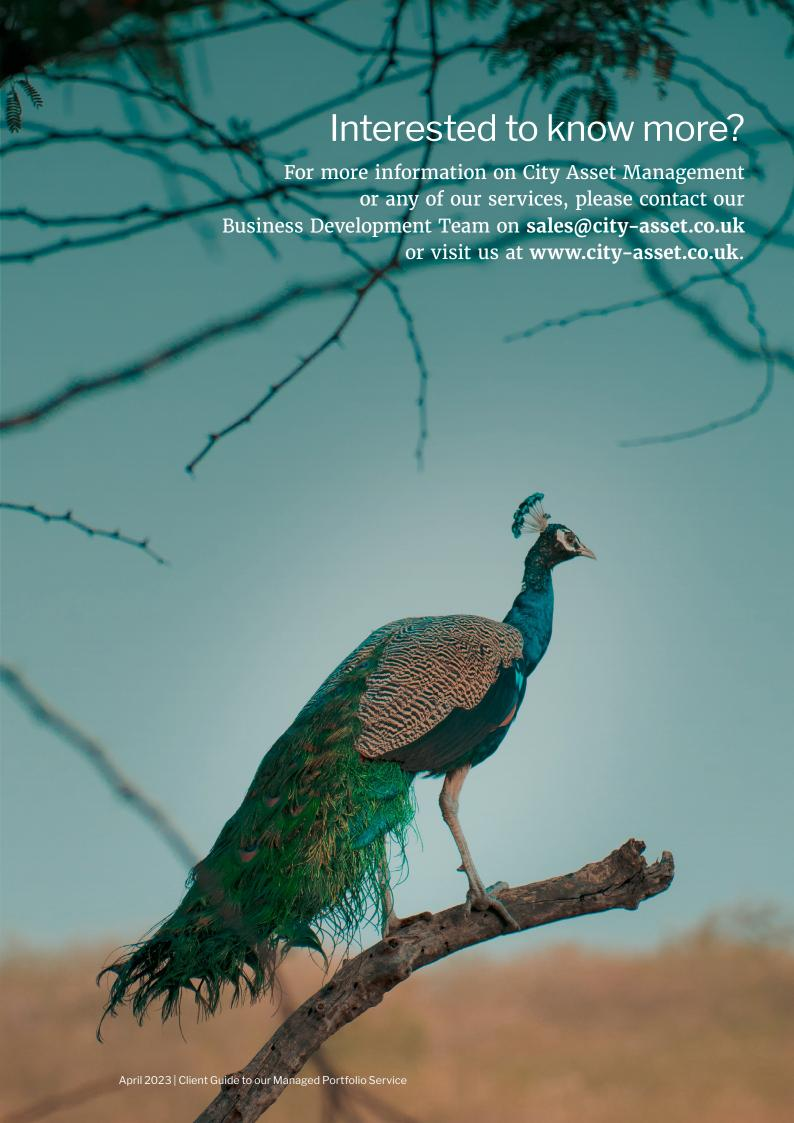


This icon means a sustainable portfolio is also available for the service. Please visit www.city-asset.co.uk/sustainable to find out more.

<sup>\*</sup> A minimum commitment period of 7 years is recommended to achieve the mandates.



Our goal is to provide you with the peace of mind that your investments are in the right hands and that we are all aligned in achieving your financial goals.



Before investing in any MPS, we strongly recommend that you discuss your personal circumstances and financial objectives with a professional financial adviser. To determine whether an MPS service is suitable for you and may enable you to achieve good outcomes, it is very important that you fully understand the risks of this service and the options that are available to you. Taking advice from a qualified financial adviser is very important as CAM cannot advise you on whether MPS is appropriate for your circumstances.

The value of investments can fall and investors may not get back the amount invested. Past performance is not a guide to future performance.

This notice cannot disclose all the risks associated with investments and investment services. Please see our website for more information and more detailed risk warnings.

The information within this document does not consider the specific investment needs or financial situation of any person. It is not a personal recommendation and should not be regarded as a solicitation or invitation to buy or sell any securities or instruments mentioned within it.

Investments may not exactly replicate the relevant portfolio due to the difference in timing of the initial investment or rebalancing differences resulting from minimum transaction size limits.

MSCI makes no express or implied warranties or representations and shall have no liability whatsoever with respect to any MSCI data contained herein. The MSCI data may not be further redistributed or used as a basis for other indexes or any securities or financial products. This report is not approved, endorsed, reviewed or produced by MSCI. None of the MSCI data is intended to constitute investment advice or a recommendation to make (or refrain from making) any kind of investment decision and may not be relied on as such.

While we believe the information within this document to be correct, we cannot assume liability for any errors or omissions, except insofar as liability under any law cannot be excluded.

## City Asset Management Plc

Head Office: 7 Bishopsgate, London, EC2N 3AR Tel: 020 7324 2920 | Fax: 020 7324 2960

Authorised & Regulated by the Financial Conduct Authority Registered No: 2215617 VAT No: 480 8128 40

www.city-asset.co.uk

